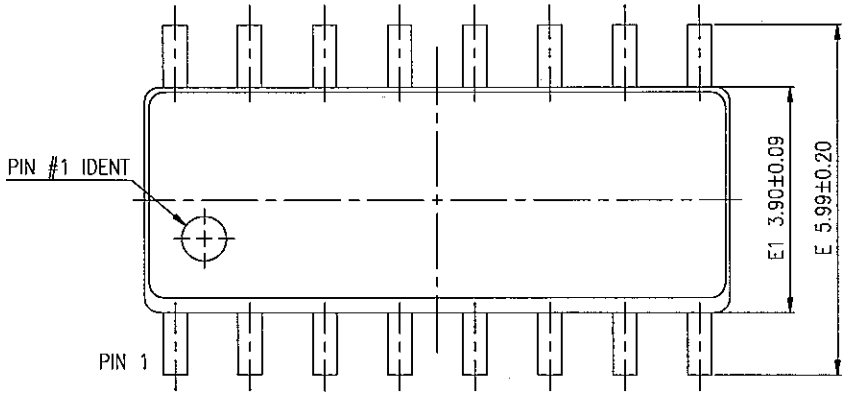

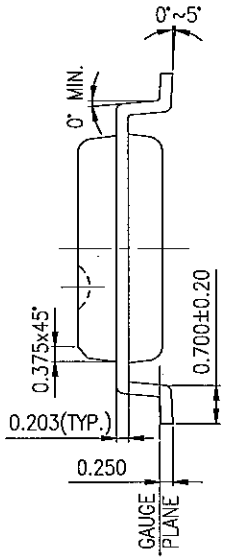

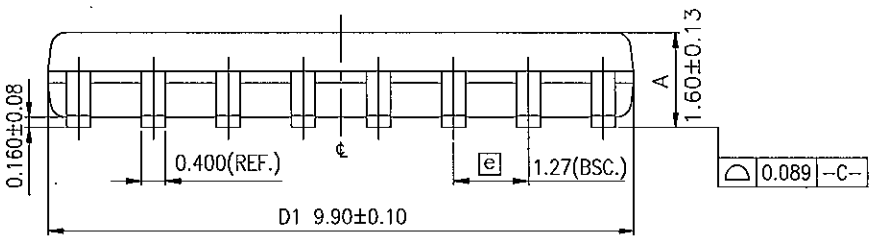

NOTES:

1. CONTROLLING DIMENSIONS ARE IN MILLMETERS (MM).
2. DIMENSION D1 & E1 DOES NOT INCLUDE MOLD PROTRUSION.
3. COPLANARITY OF ALL LEADS SHALL BE (BEFORE TEST) 0.089 MAX. FORM THE SEATING PLANE. UNLESS OTHERWISE SPECIFIED.
4. GENERAL PHYSICAL OUTLINE SPEC IS REFER TO TMC'S FINAL INSPECTION SPEC UNLESS OTHERWISE SPECIFIED.

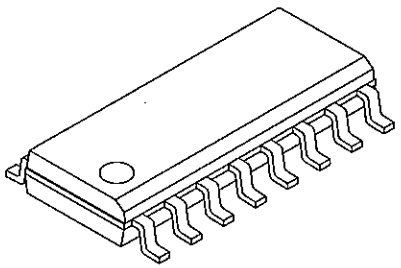

REV.	DESCRIPTION OF REVISION	SIGNATUBE/ DATE
3		
2		
1		

P/N: AP89021-SOP-G		TITLE SOP 16L (150 MILS BODY) PACKAGE OUTLINE DWG.	
DWG. NO. EOL-P0160150-001 R0		FILE EOLP161501	
DESIGNER JANE LIOU. DATE 05/28/98	MATERIAL	SCALE 8 : 1	THIRD ANGLE PROJECTION
CHECKER DATE	PROCESSES	SHEET NO. 1 OF 1	.XXXX ±.005 .XXX ±.025 .XX ±.100 .X ±.250 ALL DIMENSIONS IN MILLIMETERS.
APPROVED DATE	UNIT MM		

FROM:EG00005.C